Aouestia

Directing the Flow

# **СОСУ** Model 116-4FC

Deluge Valves



#### Electrically Actuated Deluge Valve

# Description

Electrically controlled deluge valve, actuated by the pipeline pressure. The valve is closed in its normal, set position and opens when a 3-way solenoid valve is energized. It closes drip-tight when the solenoid valve is de-energized. An emergency manual release valve is fitted as standard.

# Certification & Compliance

UL Listed under VLFT category (3"-10")

ABS Type Approval

ANSI FCI 70-2 Class VI seat leakage class

Fire tested to EN ISO 19921

# Typical Applications

Automatic or Manual Actuated Fire Suppression Systems

Petrochemical, Oil & Gas Installations

Tunnels

Power Generation, Transformer & Transmission Plants



LISTED

ABS

### Features & Benefits

- Opens quickly when the solenoid valve is activated (specify energize-to-open or energize-to-close)
- Manual override to open the valve regardless of solenoid position
- Visual indicator identifies valve position
- Large supply drain port to drain inlet side piping
- Solenoid operated main valve
- No adjustments are necessary
- Factory tested
- Can be installed vertically or horizontally
- ANSI Flanged Class 150# or Class 300#
- Wide range of materials available
- Options available including opening and/or closing speed controls, limit switch assembly and pressure gauge(s)





# **CV** Model 116-4FC



# > Operation

**Deluge Valves** 

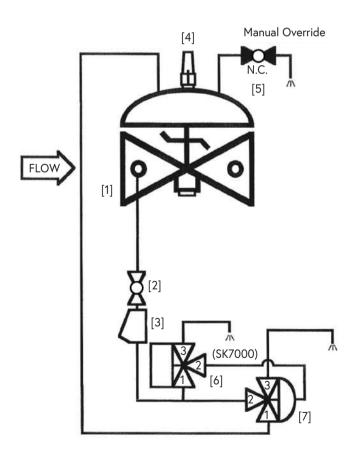
The basic control valve [1] used in this deluge system is a diaphragm actuated globe valve that closes with an elastomer-on-metal seal, hydraulically operated control valve engineered specifically for fire protection systems.

In the standby position, the deluge value is held closed by the upstream water pressure, trapped in the value's control chamber. The water pressure enters the control chamber through the priming line ball value [2], a Y-type strainer [3], a 3/2-way N.C. solenoid [6] and an auxiliary pilot value [7].

Under fire conditions, a fire alarm control panel energizes the 3/2-way N.C. solenoid (or de-energizes the coil of a continuously energized ED 100% normally open solenoid for SIL 3-4 rated systems). The pressure in the auxiliary pilot valve vents to the atmosphere, causing it to shift position and allowing the water to drain from the deluge valve's control chamber. The deluge valve opens instantly and allows water to flow into the pipeline and through the open sprinklers over the protected area.

Manual emergency actuation is enabled by opening the emergency manual activation valve [5]. The deluge valve opens instantly and allows water to flow into the pipeline and through the open sprinklers over the protected area.

A visual indicator [4] provides indication of the valve's position at a glance.



Resetting, maintenance, and periodic testing instructions must be followed as described in detail in the applicable OCV IOM (Installation, Operation & Maintenance) Manual.

**<u>COCV</u>** Model 116-4FC

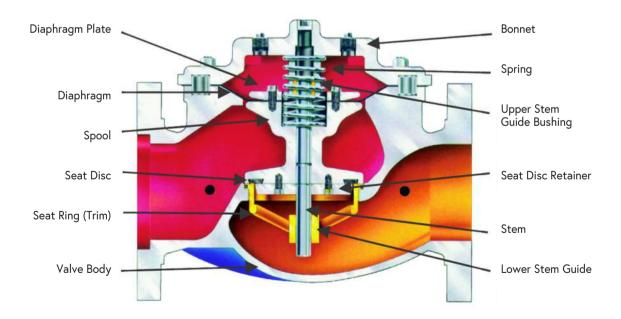


Deluge Valves

# Components & Typical Materials

The OCV 116-4FC consists of the following components, arranged as shown on the schematic diagram below.

Part	Standard Material	Optional
Valve Body	Ductile Iron	Cast Steel, Stainless Steel, NAB, Duplex Stainless Steel
Seat Ring	Bronze	Stainless Steel, NAB, Duplex Stainless Steel
Stem	Stainless Steel	Monel
Spring	Stainless Steel	Elgiloy/MP35N
Diaphragm	Nylon Reinforced Buna-N	E.P.D.M.
3-Way Auxiliary Pilot	Bronze	Stainless Steel, Duplex Stainless Steel
Solenoid Valve	Stainless Steel	
Tubing/Fittings	Copper, Bronze/Brass	Stainless Steel, Monel



△OCV Model 116-4FC



Deluge Valves

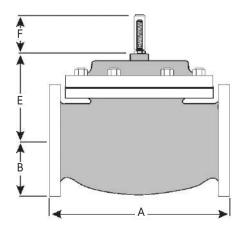
#### General Arrangement & Dimensions

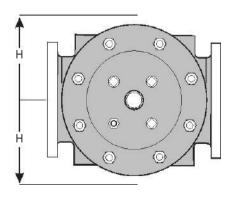
Standard Sizes						
DIM	END CONNECTIONS	3"	4"	6"	8"	10"
	150# Flanged	12	15	17 <sup>3</sup> / <sub>4</sub>	25 <sup>3</sup> / <sub>8</sub>	29 <sup>3</sup> / <sub>4</sub>
A	300# Flanged	12 <sup>3</sup> / <sub>4</sub>	15 <sup>5</sup> / <sub>8</sub>	18 <sup>5</sup> / <sub>8</sub>	26 <sup>3</sup> / <sub>8</sub>	31 <sup>1</sup> / <sub>8</sub>
D	150# Flanged	3 3/4	4 <sup>1</sup> / <sub>2</sub>	5 <sup>1</sup> / <sub>2</sub>	6 <sup>3</sup> / <sub>4</sub>	8
В	300# Flanged	4 <sup>1</sup> / <sub>8</sub>	5	6 <sup>1</sup> / <sub>4</sub>	7 <sup>1</sup> / <sub>2</sub>	8 <sup>3</sup> / <sub>4</sub>
E	ALL	6 <sup>1</sup> / <sub>2</sub>	8	10	11 <sup>7</sup> / <sub>8</sub>	15 <sup>3</sup> / <sub>8</sub>
F	ALL	3 7/8	3 7/8	3 7/8	6 <sup>3</sup> / <sub>8</sub>	6 <sup>3</sup> / <sub>8</sub>
Н	ALL	11	12	13	14	17

Approximate Dimensions.

Metric Sizes						
DIM	END CONNECTIONS	DN80	DN100	DN150	DN200	DN250
	150# Flanged	305	381	451	645	756
A	300# Flanged	324	397	473	670	791
	150# Flanged	95	114	140	171	203
В	300# Flanged	105	127	159	191	222
E	ALL	165	203	254	302	391
F	ALL	98	98	98	162	162
Н	ALL	279	305	330	356	432

Approximate Dimensions.



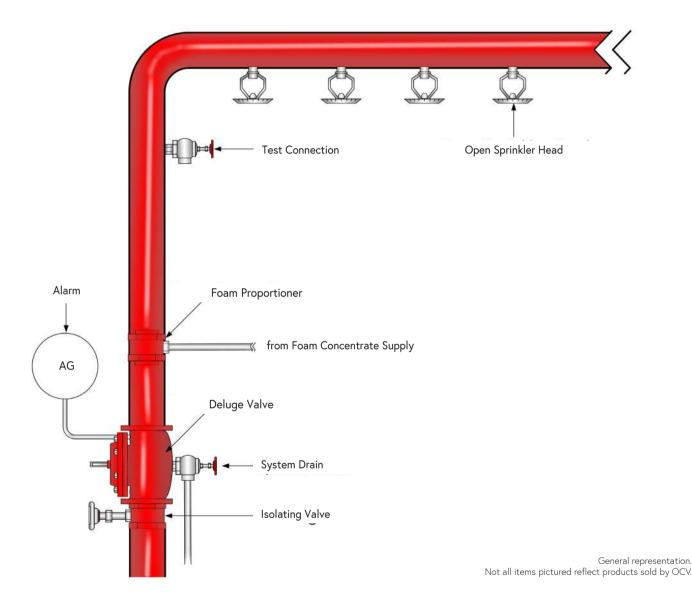


△OCV Model 116-4FC Deluge Valves



# Typical Installation

The typical installation of the OCV 116-4FC is as shown:



### > Flow Characteristics

Standard Sizes	3"	4"	6"	8"	10"
Globe Cv	120	200	450	760	1250
Metric Sizes	DN80	DN100	DN150	DN200	DN250
Globe Kv	103 4/5	173	389 <sup>3</sup> / <sub>10</sub>	657 ²/₅	1081 <sup>1</sup> / <sub>5</sub>

**Deluge Valves** 

**OCV** Model 116-4FC



Tachnical Data

lechnical i	Dala			
Temperature (Elastom	ers)			
Buna	32°F to 180°F			
EPDM	32°F to 230°F			
Solenoid Valve Voltage:				
24VDC Standard	all other standard voltages available, AC and DC			
Sizes				
Globe	3", 4", 6", 8", 10"			
Pressure Rating (ANSI at 100°F)				
250psi for Class 150#	(at 100°F)			
300# ANSI flanges are available				
End Connections				
Flanged	ANSI Class 150# & 300#			

Body & Cover Material				
Ductile Iron	Stainless Steel			
Cast Steel	Duplex Stainless Steel			
NAB				
Trim Material				
3-Way Auxiliary Pilot	Bronze			
Optional 3-Way Auxiliary Pilot	Stainless Steel, Duplex Stainless Steel			
Soleniod Valve	Stainless Steel			
Tubings/Fittings	Copper, Bronze/Brass			
Optional Fittings	Stainless Steel, Monel			
Optional Components				
Alarm Test Trim				
Upstream Drain Valve				
Pressure Switch				
Limit/Proximity Switch				
Items to Specify				
Electrical features other than standard (24VDC, IP65/NEMA4)				
If explosion proof accessories are required such as solenoids, pressure switches, etc., please define classification				
Control trim material other than standard				
Required standards, certifications and approvals				

### Engineering Specifications

The deluge valve shall be a single-seated, line pressure operated, diaphragm actuated, globe valve. The deluge valve shall seal by means of a corrosion resistant seat and resilient, rectangular seat disc. Maintenance, disassembly and reassembly of all the valve's components shall be made possible on-site and in-line, without the need to remove the valve from the line. The stem of the main valve shall be guided top and bottom by integral bushings. Alignment of the body, bonnet and diaphragm assembly shall be by precision dowel pins. The diaphragm shall not be used as a seating surface, nor shall pistons be used as an operating means. The deluge valve shall be fully trimmed, hydrostatically and operationally tested at the factory. The main valve body and bonnet standard material shall

be ductile iron or cast steel. Main valve body and bonnet surfaces shall include a fire red epoxy coating. Other materials and coatings available upon request. The main valve seat ring shall be bronze (other materials available upon request). Elastomers (diaphragms, resilient seats, and o-rings) shall be Buna-N or E.P.D.M. Control pilot shall be bronze or stainless steel. The solenoid valve shall be stainless steel. The control line tubing shall be copper (other materials available upon request). Additional coatings and special materials are available upon request. The deluge valve shall be an OCV 116-4FC, UL Listed under VLFT category, as manufactured by OCV, an Aquestia Ltd. brand, Tulsa, OK, USA.

